



February

Forum Wetzlar opens

June

Annual General Meeting on 23 June 2005 and renewed distribution of a dividend of €1.92 per share

August

Olaf G. Borkers appointed to the Executive Board effective 1 October 2005

September

Topping-out ceremony at City Arkaden Klagenfurt

October

100% occupancy rate achieved at City Arkaden Klagenfurt Investments in Main-Taunus-Zentrum, Rhein-Neckar-Zentrum and Shopping Etrembières increased

November

Acquisition of Rathaus-Center Dessau 10% capital increase placed successfull





84	Main-Taunus-Zentrum
Medica I I I I I I I I I I I I I I I I I I I	Investment DES
	Leasable space
	Occupancy rate
	Rhein-Neckar-Zentrum
	Investment DES
	Leasable space
	Occupancy rate
	Shopping Etrembières
MIGROR	Beteiligung DES
WIF BEES	Leasable space
	Occupancy rate
	Interest increases
	MTZ, RNZ, Shopping Etrembières

Deutsche EuroShop AG The Shopping Center Company

8,600 m²

100%

37.4 -> 43.1%

92.8 -> 99.8%

92.8 -> 99.8%

DES

63,600 m²

100%

103,400 m²

100%



Rathaus-Center Dessau	
Investment DES	94.9%
Initial yield	> 7%
Leasable space	30,000 m ²
Retail / office	25,000 m² / 5,000 m²
Revenue 2006 (e)	€7.7 million
Parking	850
No. of shops	Around 80
Occupancy rate	98%
Catchment area	420,000 inhabitants
Grand opening	September 1995

New acquisition

Rathaus-Center Dessau



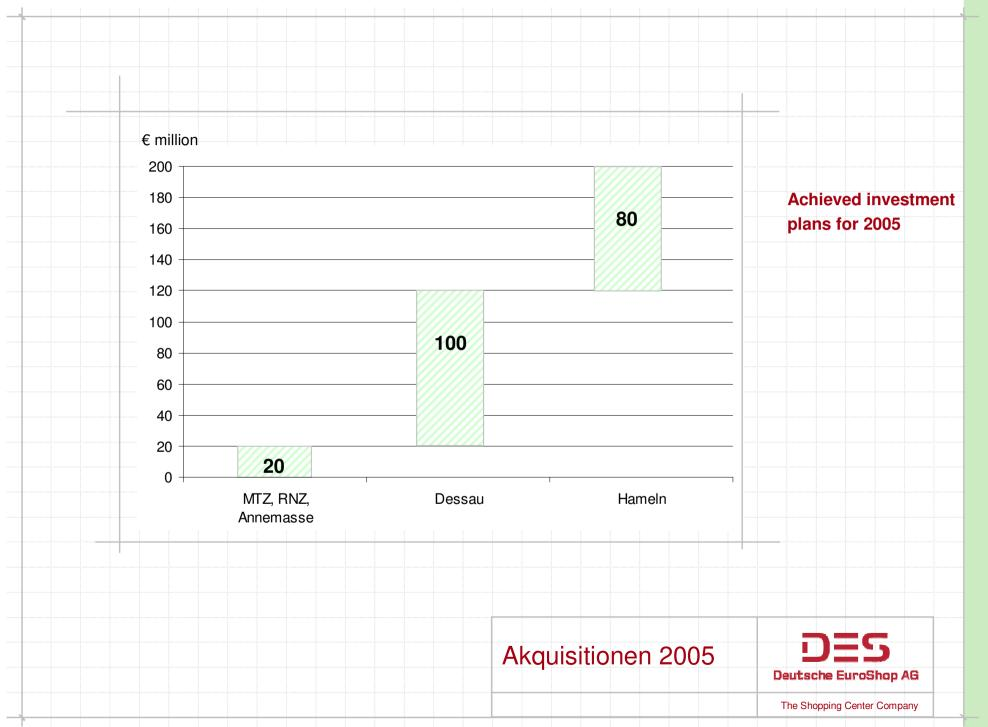


Stadt-Galerie Hameln		
Investment DES	94.9%	
Initial yield	7.25%	
Leasable space	25,000 m ²	
Retail	19,000 m ²	
Revenue 2009 (e)	€6.0 million	
Parking	500	
No. of shops	around 90	
Occupancy rate	> 50%	
Catchment area	370,000 inhabitants	
Grand opening	spring 2008	

New acquisition

Stadt-Galerie Hameln





- number of shares now 17,187,499 (1,562,499 new shares)
- price: €43.00 per share
 - gross issue proceeds: approx. €67.2 million
- shares were placed in Germany 40%, Europe 45%, USA and other 15%
- WestLB AG: Lead-manager and sole bookrunner Berenberg Bank: Co-manager

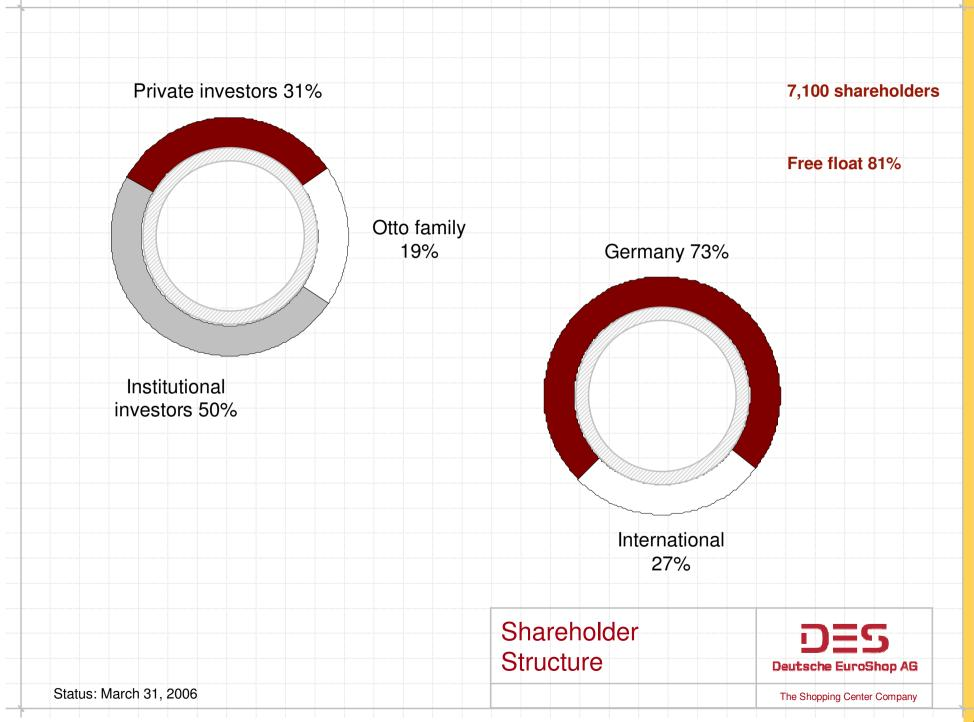



to finance additional growth



Completion

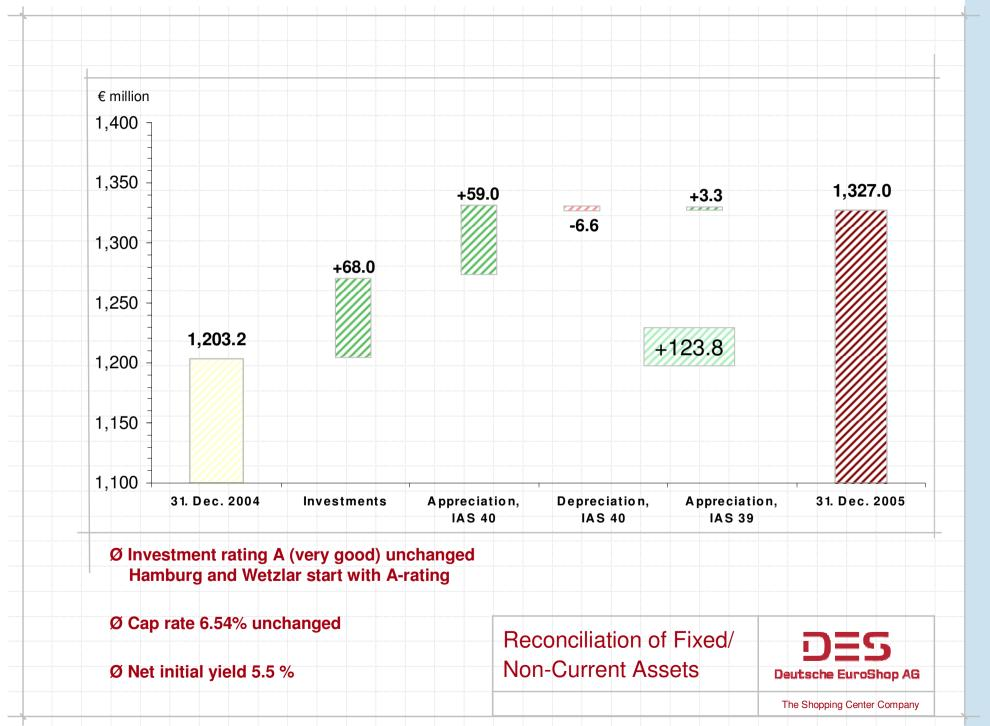
10 Nov 2005



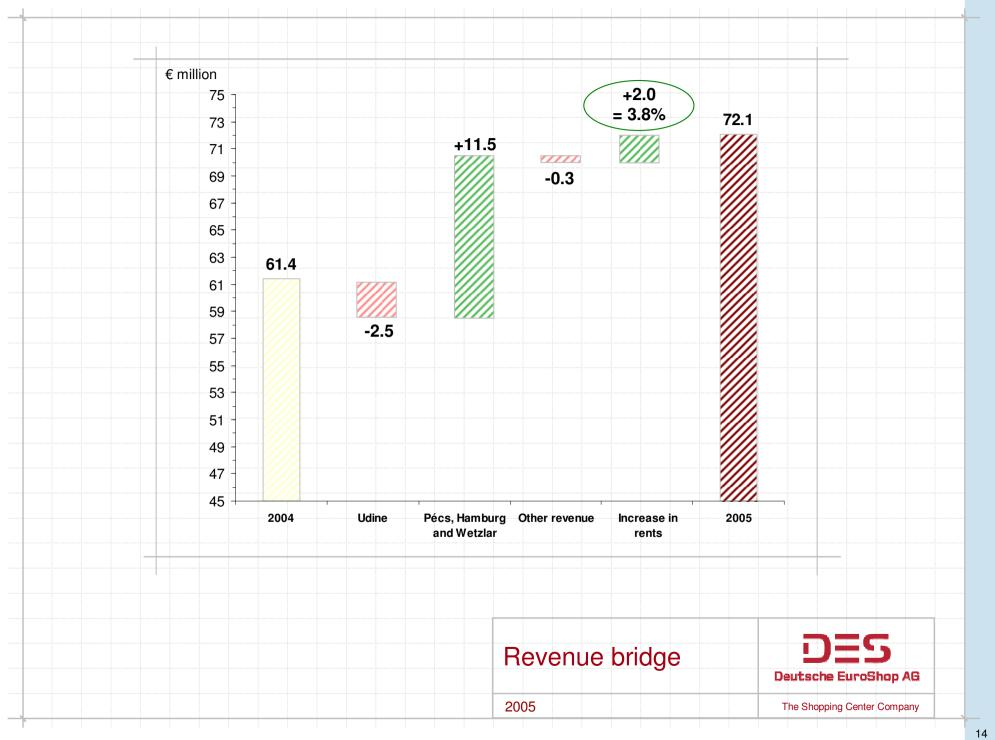


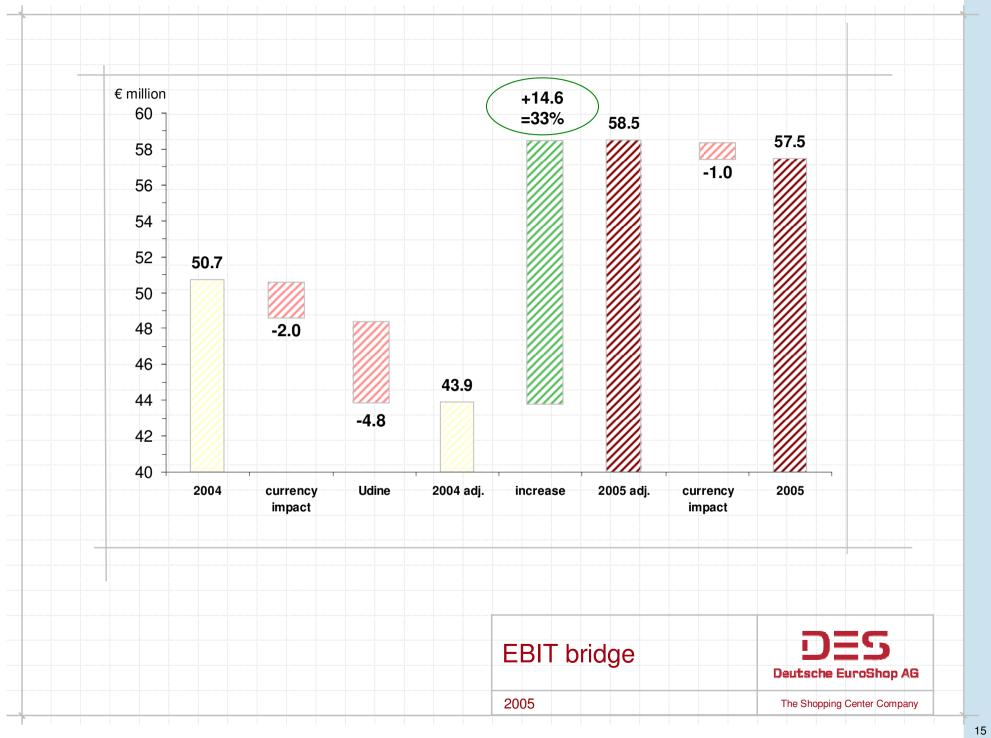
31. Dec. 2005 1,327,005 216,553	31. Dec. 2004 1,203,251	+/- 123,754
	1,203,251	123,754
216 553		
210,000	166,957	49,596
1,543,558	1,370,208	173,350
787,446	684,412	103,034
616,373	597,662	18,711
69,826	51,676	18,150
69,913	36,458	33,455
1,543,558	1,370,208	173,350
Balar	nce Sheet	
	787,446 616,373 69,826 69,913 1,543,558	787,446 684,412 616,373 597,662 69,826 51,676 69,913 36,458

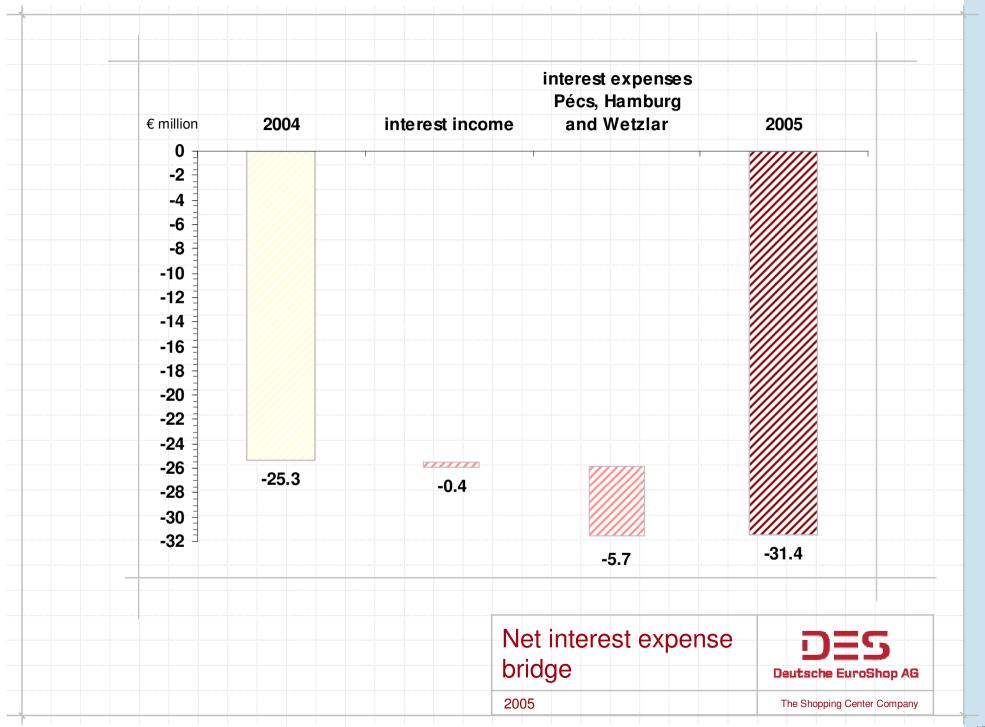
DES eutsche EuroShop AG

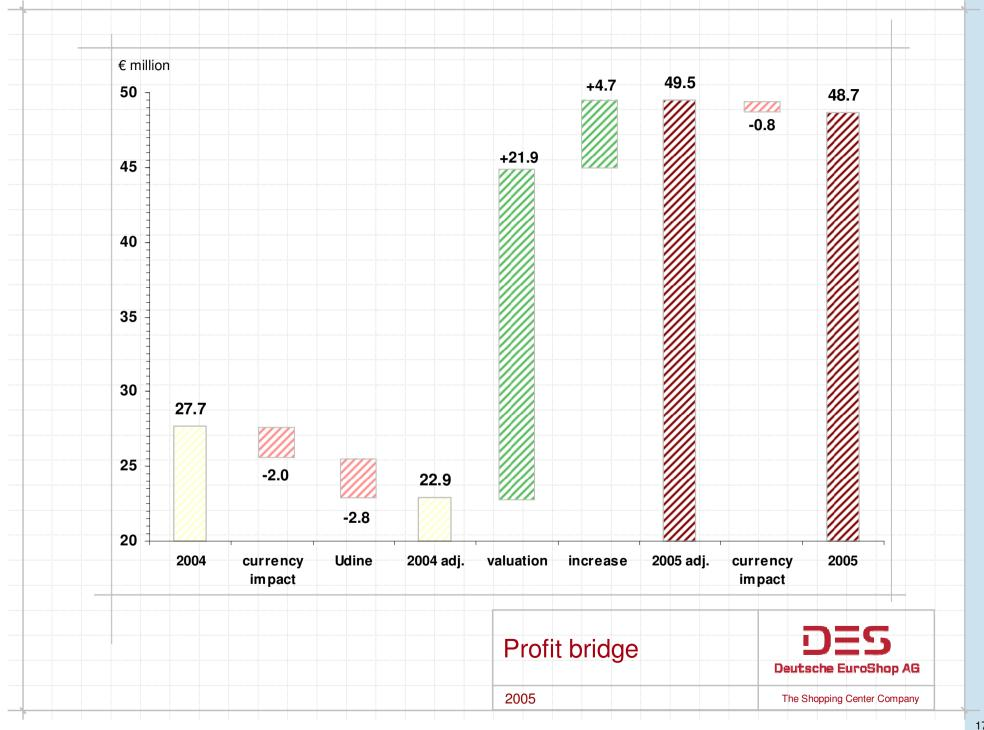


€ thousand		31. Dec. 2005	31. Dec. 2004	+/-
Revenue		72,121	61,421	17%
Other operating income		2,264	9,343	a (19.1.1.1.1.1.1.1.1.1.1.1.1.1.1.1.1.1.1.
Property operating and management cos	sts	-12,330	-15,719	
Other operating expenses		-4,558	-5,287	· · · · · · · · · · · · · · · · · · ·
EBIT		57,497	49,758	<mark>16%</mark>
Net interest expense		-31,354	-25,312	
Income from investments		5,001	4,799	
Net finance costs		-26,353	-20,513	
Valuation result		49,948	8,018	
EBT		81,092	37,263	<mark>118%</mark>
Taxes		-19,441	-10,836	
Consolidated profit		61,651	26,427	
Minority interest		12,946	-1,309	
Attributable to Group shareholders		48,705	27,736	<mark>76%</mark>







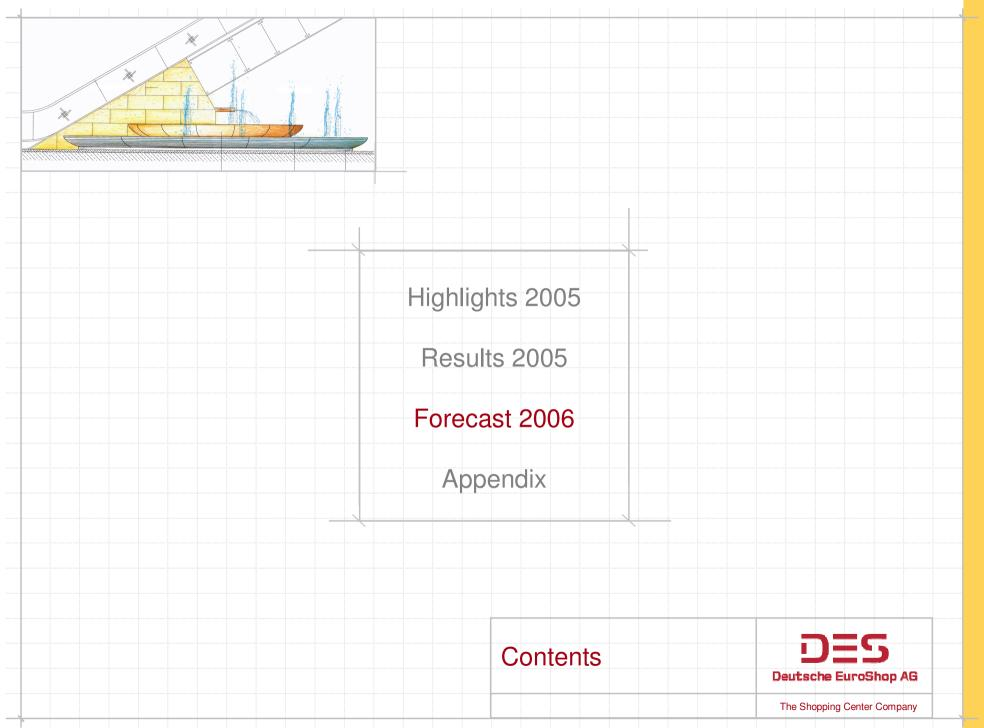


Initial valuation	€33.8	3 million
Revaluation	€18.6	6 million
Investments	€-2.5	5 million
Valuation result before taxes	€49.9	million
Minority interest	€-9.9	million
Deferred taxes	€-10.9	€-10.9 million
Valuation result after taxes (Attributable to Group shareholders)	€29.1	million
Va	luation result	DES Deutsche EuroShan AG
		Deutsche EuroShop AG

		2005	Capital increase	
No-par value shares outstanding	shares	17,187,499	1,562,499	15,625,000
Weighting 2005 (dilutive effect)	shares	15,787,670		
Consolidated net profit attributable to Group shareholders	€ th.	48,705		27,736
Earnings per share (diluted)	€	2.83		1.78
Earnings per share (undiluted)	€	3.09		1.78
				250
	Earı	nings per sh	are	DES Deutsche EuroShop AG

in € thousand	2005	2004
Non-current assets	1,327,005	1,203,251
Current assets	216,553	166,957
Total assets	1,543,558	1,370,208
less Non-current liabilities	-636,427	-597,662
less Current liabilities	-49,859	-36,458
Net assets	857,272	736,088
less Equity attributable to minority interes	t -62,792	-49,271
Net assets of Deutsche EuroShop = Net Asset Value	794,480	686,817
Number of shares	17,187,499	15,625,000
Net asset value per share in €	46.22	43.96







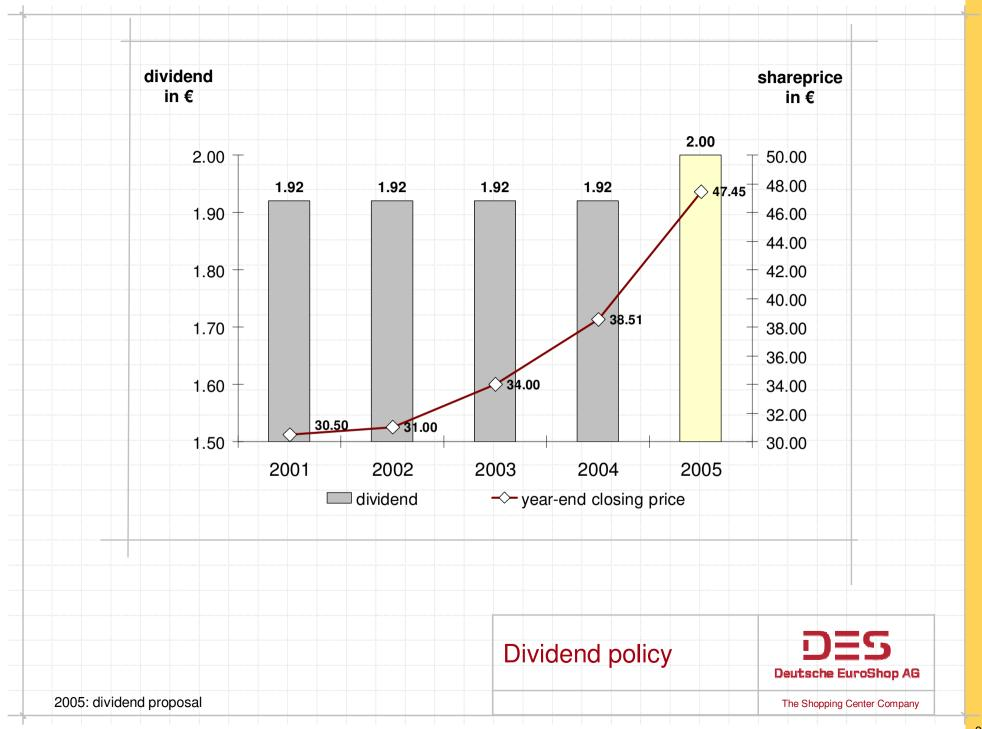
_

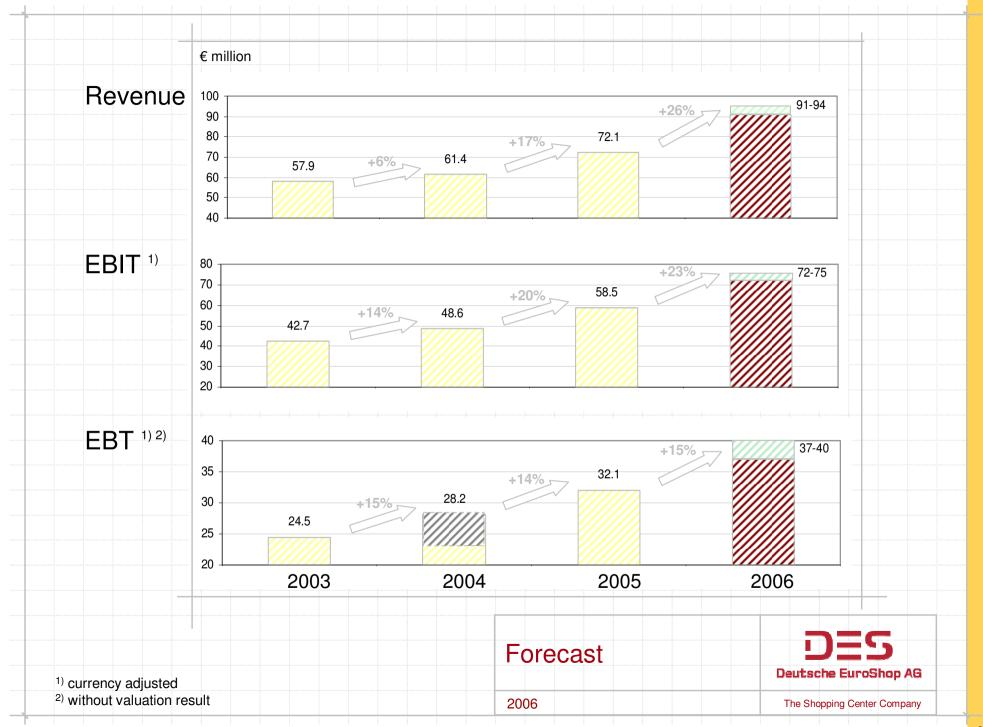


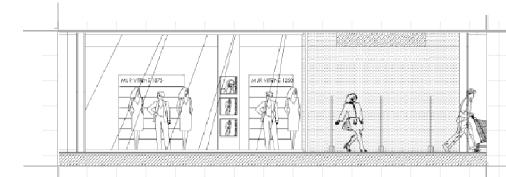


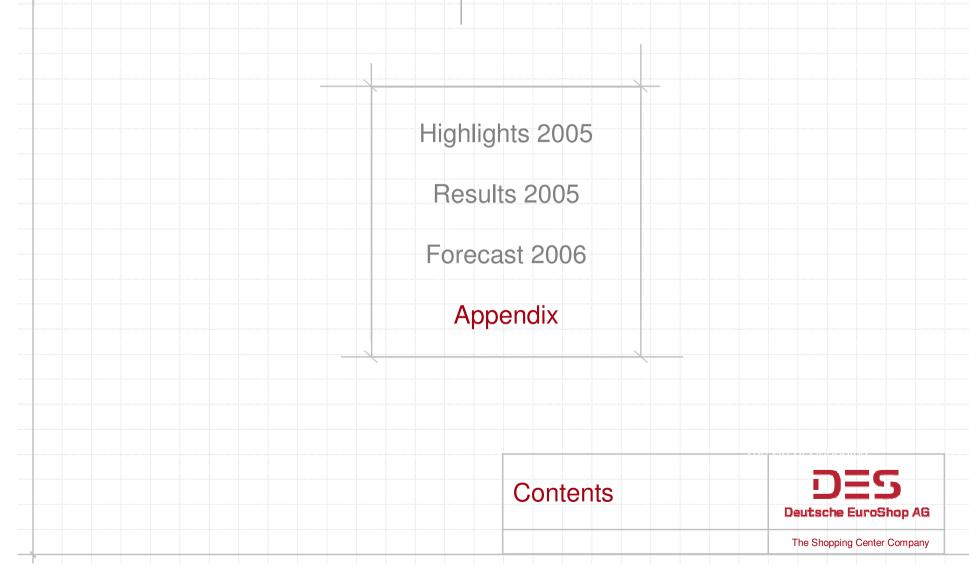
City Arkaden Klagenfurt	
	March 00, 0000
Grand opening	March 29, 2006
Stadt-Galerie Hameln	
Ground-breaking ceremony	April 12, 2006
Shopping Etrembières	
Disposal	Mid-April 2006
	DES
Portfolio-News	Deutsche EuroShop AG

22









20.04.	Annual earnings press co	nference, Hamburg	
21.04.	Roadshow London		
21.04.	Roadshow Frankfurt		
2428.04	Roadshow USA		
15.05.	Interim report Q1 2006		
16.05.	Roadshow Paris		
17.05.	Roadshow Zurich		
18.05.	Roadshow Madrid		
19.05.	Roadshow Edinburgh		
25.05.	Citigroup Jour fixe, Londo	n	
26.05.	Roadshow Dublin		
31.05.	Deutsche Bank German (Corporate Conference, Frankfu	ırt
01.06.	Kempen & Co. European	Property Seminar, Amsterdam	1
07.06.	Cheuvreux European Sm	all- & MidCap Conference, Lor	ndon
22.06.	Annual General Meeting,	Hamburg	
29.06.	WestLB German Properti	es & Financials Conference, Z	ürich
11.08.	Interim report H1 2006		
16.08.	Roadshow Vienna		
26.09.	HVB German Investment	Conference, Munich	
14.11.	Interim report Q1-3 2006		
1516.11.	WestLB Deutschland Cor	ference, Frankfurt	
21.11.	Roadshow Milan		
27.11.	German Equity Forum, Fr	ankfurt	
		Financial Calendar	5=U
			Deutsche EuroShop A
		2006	The Shopping Center Company

Deutsche EuroShop AG

Patrick Kiss Investor & Public Relations Oderfelder Straße 23 20149 Hamburg

Tel. +49 (40) 41 35 79 - 20 Fax +49 (40) 41 35 79 - 29

E-Mail: kiss@deutsche-euroshop.de www.deutsche-euroshop.com

ISIN: DE 000 748 020 4



